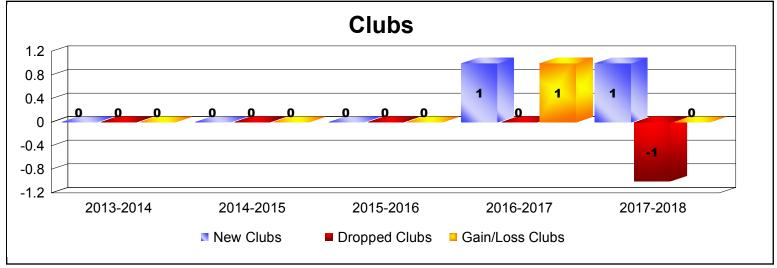
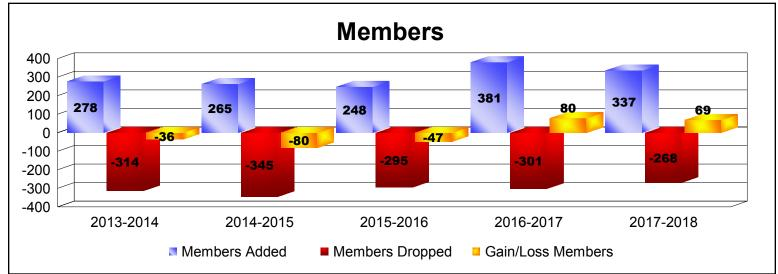
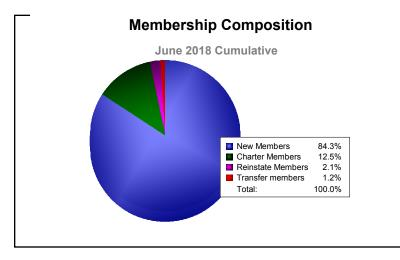
District 108 A

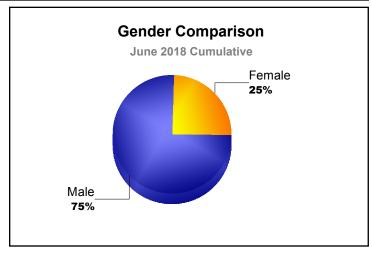
As of June 2018 Cumulative

Year	New Clubs	Dropped Clubs	Gain/ Loss Clubs	New Members	Charter Members	Reinstate Members	Transfer Members	Total Member Added	Total Members Dropped	Gain/ Loss Members
2013-2014	0	0	0	261	4	6	7	278	-314	-36
2014-2015	0	0	0	249	0	7	9	265	-345	-80
2015-2016	0	0	0	229	0	4	15	248	-295	-47
2016-2017	1	0	1	331	36	2	12	381	-301	80
2017-2018	1	-1	0	284	42	7	4	337	-268	69
Average	0	0	0	271	16	5	9	302	-305	-3









MBR0065 Page 1 of 1 8/27/2018 9:22:29AM